

Intergovernmental Oceanographic Commission

OTGA Tsunami Ready Training

ICG/IOTWMS WG-1 Meeting 12-13 July 2022

Ardito M. KODIJAT

Disaster Risk Reduction and Tsunami Information Unit UNESCO Office Jakarta Indian Ocean Tsunami Information Centre of IOC-UNSCO a.kodijat@unesco.org

With acknowledgment to Tony ELLIOTT (Consultant)

3 Types of modules

OTGA Tsunami Ready Training





| Course | and | Modul | le |
|--------------|-----|-------|----|
| D I I | | | |

3 Course breakdown

| Br | reakdown | Introduction to Tsunami Ready and the Indicators | Implementing Tsunami Ready | Facilitating Tsunami Ready |
|------------------|--|--|-------------------------------------|---|
| es | Tsunami Ready for Decision Makers (Gov Officials, NDMO, DDMO, NTWC) | | | |
| Types of modules | Tsunami Ready for Community (Community Leader, Community DRM, NGO, DDMO) | 4 x lectures: # hours Training program (Incl. Quiz) | 2 x lectures: # hours | |
| . 8 | Tsunami Ready for Facilitators (Community DRM, NGOs, Students, Youth groups, DDMO) | | Training program (Incl. Quiz) | 4 x lectures: # hours Training program (Incl. Quiz) |

| | Introduction to Tsunami Ready | Tsunami Ready Indicators | Implementing Tsunami Ready | Facilitating Tsunami Ready |
|--|---|---|-------------------------------------|---|
| Tsunami Ready for Decision Makers (Gov Officials, NDMO, DDMO, NTWC) | | | | |
| Tsunami Ready for Community (Community Leader, Community DRM, NGO, DDMO) | 2 x lectures: # hours Training program (Incl. Quiz) | 2 x lectures: # hours Training program (Incl. Quiz) | 2 x lectures: # hours | |
| Tsunami Ready for Facilitators (Community DRM, NGOs, Students, Youth groups, DDMO) | | | Training program (Incl. Quiz) | 4 x lectures: # hours Training program (Incl. Quiz) |









Module 1
Tsunami Ready for
Decision Makers

Training for Government Officials i.e. from National or Local Disaster Management Offices, National Tsunami Warning Centres, Focal Points, and Donors

- 2 Courses (Course 1 2)
- 4 Lectures (Lecture 1 4)
- Approximately 4 x 45 minutes

Module 2 Tsunami Ready for Community Training for Community leaders, Non-Governmental Organizations (NGOs), Civil Society Organizations (CSOs), Academics and Scientists, Community members, Private, Business, Tourisms sectors, etc.

- 3 Courses (Course 1 3)
- 6 Lectures (Lecture 1 6)
- Approximately 6 x 45 minutes

Module 3
Tsunami Ready for
Facilitators

Training for Disaster Risk Reduction Facilitators for Disaster risk reduction workers and volunteers who are interested in assisting the community in capacity building for tsunami preparedness, etc.

- 4 Courses (Course 1 4)
- 10 Lectures (Lecture 1 10)
- Approximately 12 x 45 minutes

| | Tsunami Ready and the Indicators | Implementing Tsunami Ready | Facilitating Tsunami Ready |
|---|---|-------------------------------------|---|
| Tsunami Ready for Decision Makers (Gov Officials, NDMO, DDMO, NTWC) | | | |
| Tsunami Ready for Community (Community Leader, Community DRM, NGO, DDMO) | 4 x lectures: # hours Training program (Incl. Quiz) | 2 x lectures: # hours | |
| Tsunami Ready for Facilitators (Community DRM, NGOs, Students, Youth groups, DDMO) | | Training program (Incl. Quiz) | 4 x lectures: # hours Training program (Incl. Quiz) |









Course Objectives

Introduction to Tsunami Ready &

Tsunami Ready Indicators

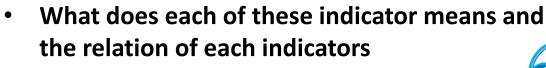
- What is Tsunami Ready
- Why is it important
- What is the benefit of implementing Tsunami Ready
- What are the indicators
- Why are these indicators

Implementing Tsunami Ready



- What do community do to start to implement Tsunami Ready
- Who are the stakeholder and the technical organization
- How to approach the organizations

Facilitating
Tsunami Ready



How to work on each of the Indicators









Course Lectures

Course 1
Introduction to
Tsunami Ready
&
Tsunami Ready
Indicators

Lecture 1: What is Tsunami Ready and what are the benefits to the Community?

<u>+</u> 1 x 45 minutes (25 slides)

Lecture 2: What is the process for implementing Tsunami Ready?

<u>+</u> 1 x 45 minutes (28 slides)

Lecture 3: Overview of the Tsunami Ready Indicators

<u>+</u> 1 x 45 minutes (21 slides)

Lecture 4: How do the indicators relate to each other and the community?

<u>+</u> 1 x 45 minutes (22 slides)









Course 2
Implementing
Tsunami Ready

Lecture 5: How does a community start to implement Tsunami Ready?

<u>+</u> 1 x 45 minutes (24 slides)

Lecture 6: Who are the stakeholders and technical organisations involved?

<u>+</u> 1 x 45 minutes (12 slides)

Course 3
Facilitating
Tsunami Ready

Lecture 7: How to achieve the indicators – ASSESSMENT

+ 1 x 45 minutes (32 slides)

Lecture 8: How to achieve the indicators – PREPAREDNESS

<u>+</u> 2 x 45 minutes (96 slides)

Lecture 9: How to achieve the indicators – RESPONSE

<u>+</u> 1 x 60 minutes (52 slides)

Lecture 10: Engaging the community in a participatory approach

<u>+</u> 1 x 60 minutes (51 slides)









Examples of the PPT Slides Lecture 1: What is Tsunami Ready and what are the benefits to the Community












Examples of the PPT Slides Lecture 7: How to achieve the indicators – ASSESSMENT












Examples of the PPT Slides Lecture 8: How to achieve the indicators – Preparedness











Follow Up on TR OTGA Training Course

- 1. Consult with Tsunami Unit and OTGA
- 2. Consult with Tsunami Ready Experts
- 3. Intro / Course information slides (after the cover): Objective of the lecture and what they will learn from this lecture
- 4. Link to references, i.e. articles, videos, news
- 5. Voice over by lecturer
 - 1. Narration for each slides
 - 2. Recording the video voice for each slides
- 6. Quizzes





Thank you





Acknowledgements:

Tony ELLIOTT (Consultant)



Ardito M. KODIJAT

a.kodijat@unesco.org

UNESCO-IOC Indian Ocean Tsunami Information Centre
IOTIC-BMKG Programme Office

Disaster Risk Reduction and Tsunami Information Unit
UNESCO Jakarta Office

Follow us



iotic.ioc-unesco.org www.iotsunami.org



facebook.com/iotsunami



iotsunami



@iotsunami



youtube.com/iotsunami



iotic@unesco.org